LOTS 1 & 2

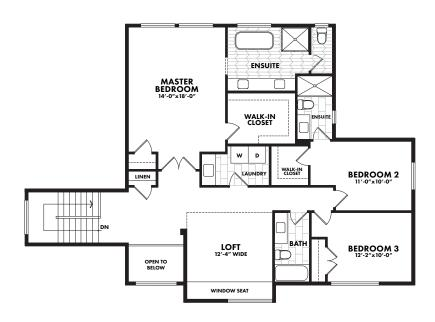
4,147 Total SQ. FT.



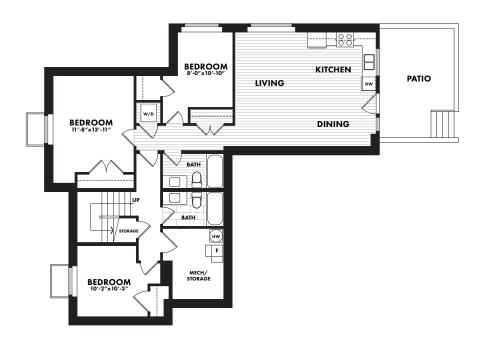
MAIN - 1,383 sq. ft.



UPPER - 1,381 sq. ft.



LOWER - 1,383 sq. ft.



ELEVATIONS





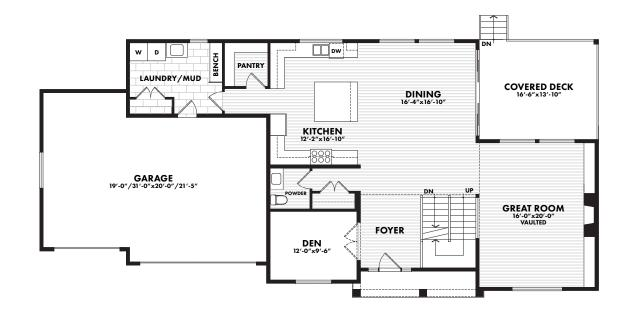


LOTS 4 & 6

4,431 Total SQ. FT.



MAIN - 1,529 sq. ft.



UPPER - 1,373 sq. ft.



LOWER - 1,529 sq. ft.



ELEVATIONS







LOT 4 Alternate